CHARACTERISTICS OF VALUE BASED FOOD CHAIN IN ORGANIC SECTOR

(case studies from Slovenia)

Jernej Prišenk^{1*}, Andreja Borec¹

¹Faculty of Agriculture and Life Sciences, University of Maribor, Pivola 10, 2311 Hoče, Slovenia

*Corespondence to:

Jernej Prišenk

jernej.prisenk[a]um.si

Tel: 00386 2 320 90 00

ABSTRACT

In the literature the value based food chains express two main characteristics: business relationships among strategic partners interacting in the supply chain are based on a written set of values and food products are differentiated from similar food products based on product attributes such as food quality, safety, and/or functionality along with environmental and social attributes (Stevenson, 2009). To verify the first part of the definition the analysis of two organic food chains where carried out. For the analysis of business relationships and food quality communication in the food chain two different methodological approaches were used. For collecting the input data a semi-structured interviews with various stakeholders were performed. The results of analyzed case studies are showing, that the characteristics of value based food chains could be broader and more complex if considering some additional perspectives.

Key words: value based food chain, organic production,

Acknowledgment: the analyzed case studies are part of the cross national analysis of mid-scale value based food chains in the frame of EU Core organic II project Healthygrowth: From niche to volume with integrity and trust (2013-2015).

1. INTRODUCTION

The commonly use of value based food chain terminology can be found in the recent European scientific literature after 2010 (Stevenson and Pirog 2008, Pirog and Bregendhal 2012, European Parliament 2013). Vacas et al. (2014) have explained positive direct and indirect economic and social effects of VBFC to increasing the local economy and community, such as higher farmer's income, lower unemployment rate, "fair price", and good relationships between the actors. Vacas et al. (2014) also argue, that positive direct and indirect economic effect of value-based food chains are definitely lower compare to conventional food chains, because of higher production costs and investments in production and processing system.

The characteristics of VBFC are: i) producing and spread the values equably to all partners, addressing producers, processors, retailers and consumers demand for memorable (according to Stevenson et al. 2011; Viitaharju et al. 2005) and ii) producing food products which are differentiated from similar food products based on product attributes such as food quality and safety. VBFC depend on an excellent cooperation and information flow between chain members during growth, aiming to provide transparency (Münchhausen et al. 2014). Growth process and successful development of VBFC are also closely linked to trust between the actors along the food chain (including the consumers trust into the food chain or brand), which can be reached with developing interactions between producers and consumers.

The objective of this paper is to analyze the stakeholder networking and relationships in the case of the two value-based ecological food chains from Slovenia with combination of two different methodological approaches; i) constellation analysis and ii) down-stream and up-stream communication schemes.

2. MATERIAL AND METHODS

2.1 Value-based food chains – Slovenian case studies

The main difference between VBFC and other forms of food chains is in expression of the (added) value ("Value" and/or "Value added") which could be expressed through three different ways (Stevenson and Pirog 2008; Pirog and Bregendahl 2012; European Parliament 2013):

1) Through the agro-food products made from raw materials showing the origin of the food and consequently reaching a higher price on the market; 2) through the protected designations labels that express geographic location, higher quality and/or food safety and 3) as a combination of correct business relationships and interactions between different actors in the food chain.

Stevenson and Pirog (2008), Pirog and Bregendahl (2012), Stevenson et al. (2011) and Stevenson (2013) explained the definition of food chain with added value according food chain actors relationships. These differences are following:

1) business relationships between strategic partners in the VBFC are built on common principles, which primary base and are built through the trust component. The strategic partners contribute a large share to well organization and functionality of the chain. Strategic partners are commonly the companies or processors; 2) the producers/farmers are treated as same as the strategic partners in discussion about risk management and decision-making; 3) obligations and rights in the chain are placed for improving the benefits of all actors and 4) coordination of the actors is coordinated at the local, regional, national and/or international level.

Two case studies of value based food chains from Slovenia (statistical data are presented in Table 1) where analyzed, both with eco products. Both are medium scale food chains, one with milk production and the second with beef meat production. Both are located in Alpine and pre-alpine region. Planika dairy as first case and Agricultural cooperative Šaleška Valley as second case are the key actors in analyzed food chains. Both have major role in processing stages.

Table 1: Statistical characteristics of case studies

DECSRIPTION OF CASE STUDIES IN NUMBERS (year 2013 and 2012*)					
NAME OF	NUMBER	NUMBER OF	TURNOVER*	NUMBER OF	PRODUCT
CASE	OF FARMS	EMPLOYEES	(€)	DISTRIBUTION	RANGE
STUDY				CHANNELS	
PLANIKA	120	52 (direct in Planika	8.747.356*	67	6.142.253,6 kg
		dairy)			and lit of milk
					products
EKODAR	80	150 (indirect in	64.465	53	15.809 kg of
		central services)			eco beef

2.2 Constellation analysis and down-stream and up-stream communication schemes

Constellation analysis focuses on the analyzing and mapping the relations between elements (actors in food chain). Nöllting et al. (2009) describes development process of constellation analysis in two steps. In first step is "mapping" and in the second the functional principles and characteristics of the constellation are analyzed and interpreted. During the mapping process, researchers commonly use different symbols for different actors, such as technical artefacts, sign systems and natural elements. After that, directed relations, incompatible relations, conflicting relations and feedback relations between these elements followed. For the expression different types of communication, such as telephone, personal, email and written contractual communication different symbols are used.

Hence, for studying how the different actors along the chain communicate to their upstream and downstream partner and how the information flow between producers and consumers in both directions down-stream and up-stream, communication schemes have been used. With this methodological approach the type, frequency and content of communication for each actor with others along the supply chain can be identified.

Communication schemes between the actors represent the direction of communication. For example, if the initiative for communication with the consumer comes from the producers side it calls down-stream communication (this type of communication is marked with orange squares). If the initiative for communication with the consumers comes from the consumers side it calls upstream communication (this type of communication is marked with green squares). With constellation analysis we gain the information mostly about the type of communication (written, personal, social networks, etc...) and relationships between actors in the chain while with up and down-stream communication schemes the frequencies and content of communication - values (ensuring the quality of food products, animal welfare, environmental concerns, "fair price", etc...) can be find out.

2.3 Input data

The input data for both methodology approaches to gain business relationships and information of food quality communication was obtained with the questionnaire on 24 farms from the mountain areas as well with actor's interviews in different stages of food chains. The questions types were open and closed. Interviewees were carried out between June and October 2014 and performed from qualified interviewers. The main aim of the questionnaire and interviews where ensuring precise information about formation of food chain in the past, present status and future development plans.

3. RESULTS AND DISCUSSION

3.1 Explanation of constellation analysis

Appendix 1 presents the Constellation analysis schemes of Planika value-based food chain. Planika dairy is a key actor (strategic partner) in the chain and it is important in transformation the news, experiences and opinions between the actors from the beginning to the end of the food chain. The specific characteristics of Planika case study is in the management decision-making processes, where second level actor Agricultural Cooperative Tolmin is involved. This specific characteristic cannot be found in the Ekodar case study (Appendix 2). In Planika, this type of decision making is comprehensible, because the Agricultural cooperative Tolmin is the owner of Planika dairy. The meaning of symbols used in constellation analysis are presented in Table 2 for Planika case study and in Table 3 for Ekodar case study.

The owner of Ekodar brand is Agricultural cooperative Šaleška Valley. Compared to the Planika case study, the Ekodar food chain is structured only from primary actors. Both value-based food chains have identity structure, while in the Ekodar brand management decision-making goes to Agricultural cooperative Šaleška valley. Another special feature is the QR code (Quick Response code), which enables communication and exchange of information between consumers and producers in Ekodar food chain. Consumers can scan the QR code with smart phones from the packaging and get information about the farm.

Table 2: Symbols for relationships between actors and different types of communication in the case of Planika value-based food chain

SYMBOLS	DESCRIPTION OF SYMBOLS		
\longleftrightarrow	Relationships between consumers - retailers,		
	and retailers - Planika dairy		
	Relationships between producers and Planika		
	dairy		
	Relationships between producers and		
	Agricultural cooperative Tolmin		
	Relationships between Agricultural cooperative		
	Tolmin and Planika dairy		

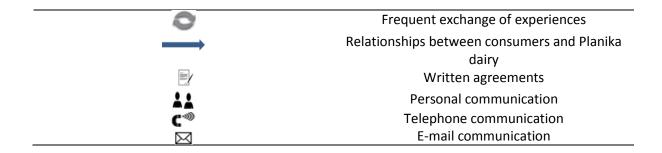


Table 3: Symbols for relationships between actors and different types of communication in the case of Ekodar value-based food chain

SYMBOLS	DESCRIPTION OF SYMBOLS		
\longleftrightarrow	Relationships between consumers - retailers,		
	and retailers - Agricultural cooperative Šaleška		
	Valley		
	Relationships between producers and		
	Agricultural cooperative Šaleška Valley		
4	Relationships between Agricultural cooperative		
·	and Slaughter house in Rače		
0	Frequent exchange of experiences		
	Relationships between consumers and		
	Agricultural cooperative Šaleška Valley		
	Written agreements		
11	Personal communication		
C-30	Telephone communication		
\boxtimes	E-mail communication		
—	Relationships between consumers and		
,	producers via Quick response code		
	Quick response code (QR code)		

3.2 Explanation of down-stream and up-stream communication schemes

The results of the communication schemes (Appendixes 3 and 4) identify well-organized communication between all actors in the chain in the both ways. Each actor in the chain have interacts (communicate) with the actors before and behind them. The difference in case studies can be observed in the communication between consumers and producers. It is constantly present via QR codes in the case of Ekodar value-based food chain, while the regular communication in Planika chain does not exist. Communication schemes have also disadvantage; it does not represent internal communication between the same groups of actors, such as communication between producers. Based on the findings from the fieldwork we identify this type of communication in the case of Planika case study, where farmers communicate with each other via agricultural cooperative Tolmin.

For chain growth, the communication about quality insurance of food products has a huge importance. Daily communication between processors and producers about the quality of raw materials exist in both cases via e-mail and personal conversations, while the communication between processors and consumers takes place from time to time (about ten times per month) via e-mail. However, there exist one way communication about quality of food products between consumers and key actors (processors in these case studies) with using different quality designations (organic products, protected designation of origin, protected geographical identification). A special way of communication about the origin of organic beef occurs in the Ekodar value-based food chain, where QR code is used for direct and objective communication between consumers and producers. Daily personal and weekly communication about beef quality via e-mail exists between slaughterhouse and Agricultural cooperative Šaleška Valley.

4. CONCLUSION

Analysis of interactions between the actors inside the value-based agro-food chain have shown a well-developed communication about the quality of food and raw materials with different modes of communication (personal communication, phone calls, e-mail communications and contractual agreements). Actors intensively communicate with each other and with the actors before and after them, while weakness could be defined in communication about values along the entire chain and in communication between consumers and producers in both cases. We can confirm the presence of one important characteristic of value based food chains in analyzed case studies - the business relationships among the actors in supply chain are present and fair, while the communication about the values such as "fair price", animal welfare, reduction of pesticides use and environmental friendly farming are not emphasized or are completely lost along the chain. For further "healthy" growth of value based food chains and their positive impact on local/regional areas additional economic indicators, such as employment, economy and life standard growth should be studied.

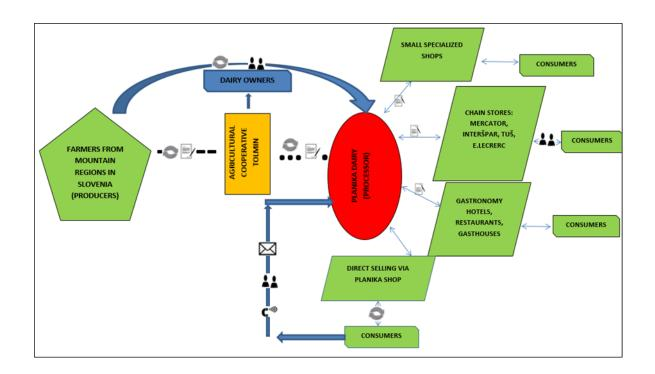
5. LITERATURE

- European Parliament. 2013. Poročilo o ohranjanju proizvodnje mleka v gorskih območjih, območjih z neugodnim položajem in najbolj oddaljenih regijah po prenehanju veljavnosti sistema mlečnih kvot / Report of the conservation of milk production in mountainous areas, LFA areas and dislocated regions after the of the milk quota system falling.
 http://www.europarl.europa.eu/sides/getDoc.do?pubRef=-//EP//TEXT+REPORT+A7-2013-0383+0+DOC+XML+VO//SL (15.4.2015).
- 2. Furtschegger C, Schermer M. The perception of organic values and ways of communicating them in mid-scale values based food chains. XIth IFSA-Conference European IFSA Symposium, April 1-4 2014 in Berlin, Germany, 2014.
- 3. Münchhausen van S. 2014. Strategies for medium-sized values-based food chains during growth processes. IFSA Conference, Berlin, Germany: 1-16.
- 4. Nölting B, Loes AK, Strassner C. 2009. Constellations of public organic food procurement for youth. Bioforsk Report, iPOPY discussion paper, 4(7).
- Pirog R, Bregendahl C. Creating Change in the Food System: The role of regional food networks in lowa. 2012. http://www.ams.usda.gov/AMSv1.0/getfile?dDocName=STELPRDC5105337 (15.4.2015).

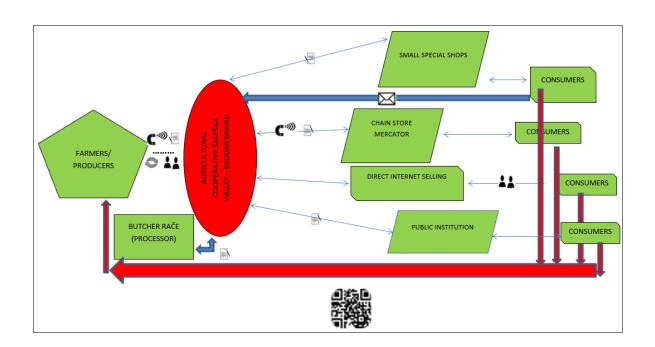
- 6. Padel S, Zander K, Gössinger K. 2010. Regional production' and 'Fairness' in organic farming: Evidence from a CORE Organic project. 9th European IFSA Symposium, Wien, Austria: 1793-1802.
- 7. Prišenk J, Borec A. 2012. A combination of the Multi-criteria approach and SWOT analysis fort he identification of shortcomings in the production and marketing of local food. Agricultura;9:Suplement 1:37-45.
- 8. Stevenson GW. Value-based food supply chains. Shepherd's Grain. 2013 http://cias2.andywhitewebworks.com/wp-content/uploads/2013/06/shepherdsgrainfinal0716131.pdf (3.4.2015).
- 9. Stevenson GW, Pirog R. 2008. Values-Based Supply Chains: Strategies for Agrifood Enterprises- of-the-Middle. In Renewing an Agriculture-of-the Middle: Situation and Strategy for the Center of the U.S. Food System (Penn State Press), T. Lyson, G. Stevenson, and R. Welsch. eds.
- 10. Stevenson GW, Clancy K, King R, Lev L, Ostrom M, Smith S. 2011. Midscale food value chains: An introduction. J. Agric. Food Syst. Community Develop;27-34.
- 11. Vacas LR, Münchhausen Sv, Haering AM. 2014. Strategies for medium-sized value-based food chains during growing process with a particular focus on the business logic and management. Organicprintsl.org. http://orgprints.org/24924/7/24924.pdf (10.4.2014).
- 12. Viitaharju L, Lähdesmäki M, Kurki S, Valkosalo P. 2005. Food Supply Chains in Lagging Rural Regions of Finland: an SME Perspective. University of Helsinki. https://helda.helsinki.fi/bitstream/handle/10138/17733/Publications4.pdf?sequence=1 (5.4.2015).

6. APPENDIXES

Appendix 1: Constellation analysis scheme of Planika value-based food chain



Appendix 2: Constellation analysis scheme of Ekodar value-based food chain



Appendix 3: Up-stream and down-stream communication scheme of Planika value-based food chain

	D 1	A	TM 1	D-4-34	
	Producers	Agricultural cooperative Tolmin	Planika dairy	Retailers	Consumers
		cooperative rolling			
Producers		Daily e-mail communication, personal communication, contractual agreements about quality and purchased quantities of milk	Occasional personal communication and contractual agreements about purchased quantities and quality of milk	No communication	No communication
Agricultural cooperative Tolmin	Daily e-mail communication, personal communication, contractual agreements about quality and purchased quantities of milk		E-mail communication (few times per week), phone communication, contractual agreements (agreements about of purchased milk - yearly quantities)	No communication	No communication
Planika dairy	Occasional personal communication and contractual agreements about purchased quantities and quality of milk	E-mail communication (few times per week), phone communication, contractual agreements (agreements about of purchased milk - yearly quantities)		E-mail communication (few times per year) and monthly personal communication about quality problems, prices and stocks	Organization of social events with consumers. Promotion of dairy products in different fairs
Retailers	No communication	No communication	E-mail communication (few times per year) and monthly personal communication about quality problems, prices and stocks		Promotion of dairy products in chain stores and fairs
Consumers	No communication	No communication	E-mail communication about quality of dairy products	Occasional e-mail communication about quality questions	

Appendix 4: Up-stream and down-stream communication schemes of Ekodar value-based food chain

	Producers	Butcher Rače (processor)	Agricultural cooperative Šaleška	Retailers	Consumers
Producers		No communication	Valley Personal communication and contractual agreements about the number of animals purchased	No communication	No communication
Butcher Rače (processor)	No communication		E-mail communication (few times per week), phone communication, contractual agreements. All communication about quantity of slaughtered animals	No communication	No communication
Agricultural cooperative Šaleška Valley	Personal communication and contractual agreements about the number of animals purchased	E-mail communication (few times per week) in the case of agro-food products quality problems		E-mail communication few times per year and personal communication about quality problems, prices and stocks	E-mail communication about consumers satisfaction
Retailers	No communication	No communication	Occasional e-mail communication about the margins		Promotion of agro- food products in chain stores and fairs
Consumers	24/7 communication QR code	No communication	E-mail communication about agro-food quality attributes	Occasional e-mail communication in the case of agro- food quality questions	