

Research Institute of Organic Agriculture FiBL info.suisse@fibl.org, www.fibl.org



Organic Agriculture Worldwide 2018: Current Statistics

Helga Willer, Bernhard Schlatter, Jan Trávníček, Laura Kemper and Julia Lernoud Research Institute of Organic Agriculture (FIBL), Frick, Switzerland

BIOFACH 2020

Nuremberg, Germany

February 12, 2020

The World of Organic Agriculture 2020 www.organic-world.net

- The 21st edition of, "The World of Organic Agriculture", was published by FiBL and IFOAM – Organics International in February 2020.
- Data tables and graphs
- Country and continent reports
- Articles about the global market, standards, policy support
- Get your copy at the FiBL Stand in Hall 1/553 or the stand of IFOAM - Organics International (1/451)
- www.organic-world.net



FIBL & IFOAM - ORGANICS INTERNATIONAL THE WORLD OF ORGANIC AGRICULTURE STATISTICS & EMERGING TRENDS 2020 OCEANIA 36 MILLION HA EUROPE 15.6 MILLION HA ASIA 6.5 MILLION HA ORTH AMERICA 3.3 MILLION HA AFRICA 2 MILLION HA coop BIOFACH

Acknowledgements

 Swiss State Secretariat of Economic Affairs (SECO)



Swiss Confederation

Federal Departement of Economic Affairs, Education and Research EAER State Secretariat for Economic Affairs SECO

International Trade Centre (ITC)



Sustainability Fund of Coop Switzerland



 Nürnberg Messe, the organizers of the BioFach World Organic Trade Fair



200 experts from all parts of the world contributed to the FiBL survey 2020



Transnational data collection efforts











International certifiers that provided data for several countries









































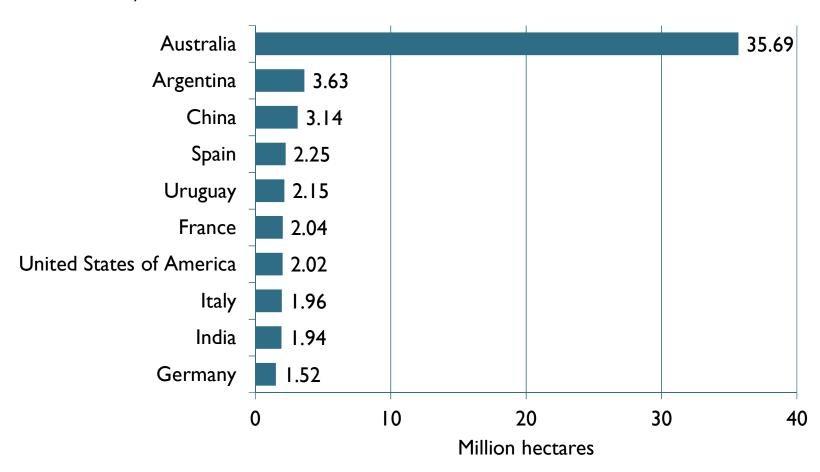
Key data 2018

- Organic agricultural land reached 71.5 million hectares
- Area growth: 2.02 million hectares more than in 2017,
 2.9 percent increase
- > In all continents the organic area increased
- > 1.5 percent of the agricultural land is organic
- In 16 countries 10 percent or more of the farmland is organic
- > 2.8 million producers were reported
- > 186 countries with organic activities
- > 35.7 million hectares of non-agricultural areas



The ten countries with the largest areas of organic agricultural land 2018

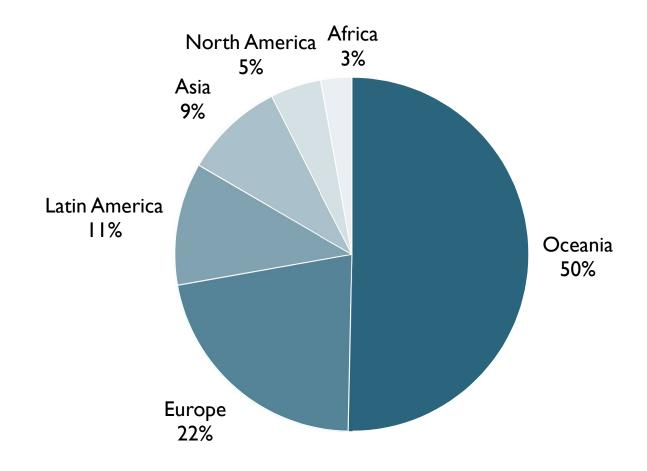
Source: FiBL survey 2020





Distribution of organic agricultural land by region 2018

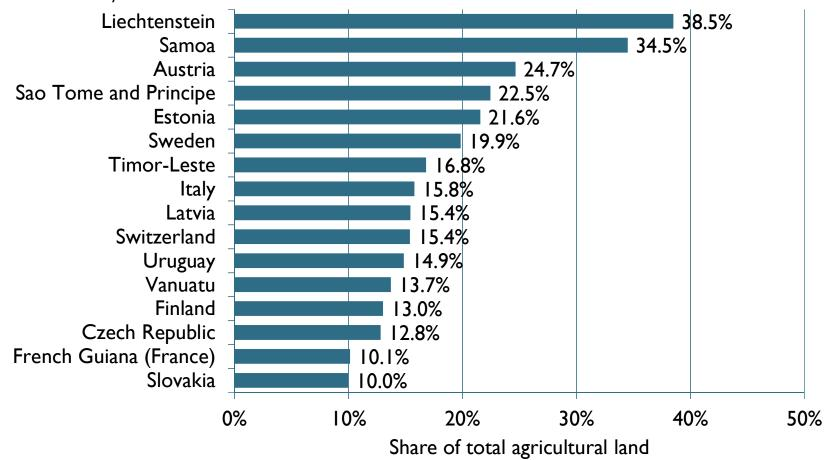
Source: FiBL survey 2020





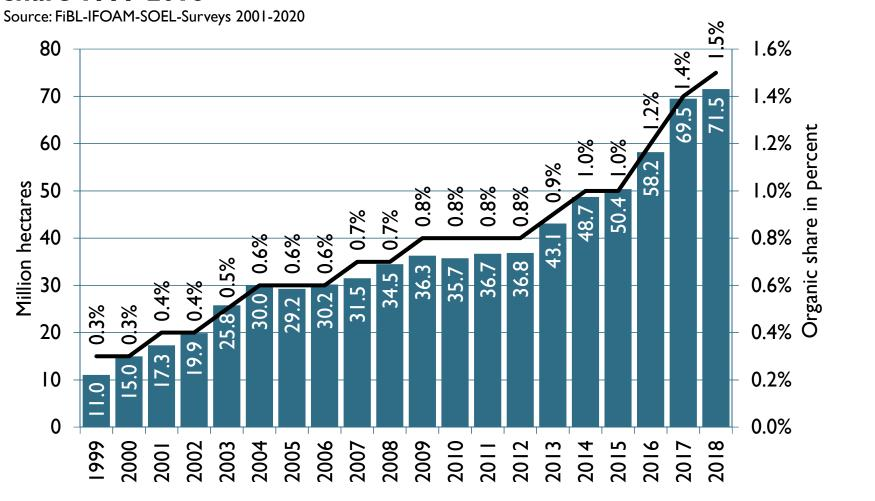
Countries with an organic share of at least 10 percent of the agricultural land 2018

Source: FiBL survey 2020





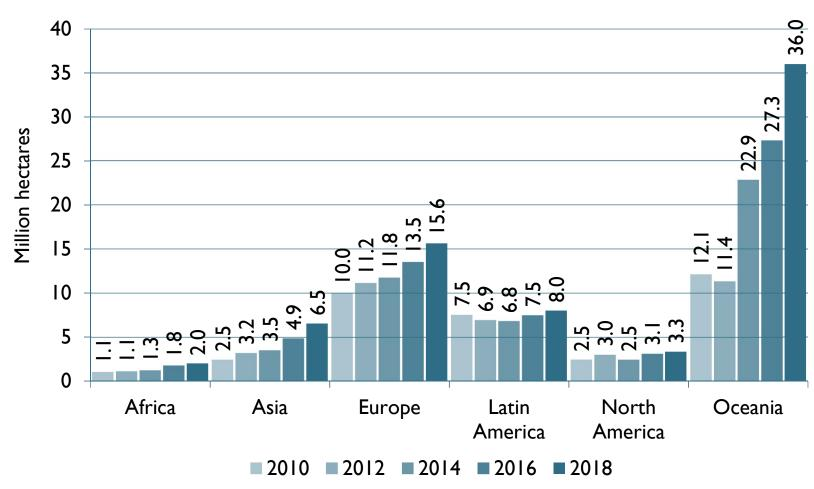
Growth of the organic agricultural land and organic share 1999-2018






Growth of the organic agricultural land by continent 2010-2018

Source: FiBL-IFOAM survey 2012-2020

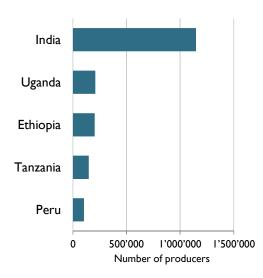




ORGANIC PRODUCERS 2018



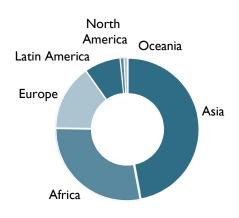
The country with the most organic producers is India, followed by Uganda and Ethiopia.



The five countries with the largest numbers of organic producers 2018



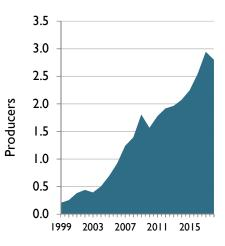
More than 90% of the producers are in Asia, Africa, and Europe.



Distribution of organic producers by region 2018



There has been an increase in the number of producers by almost 991'684, or over 55% over the past decade.



Development of the number of organic producers 1999-2018



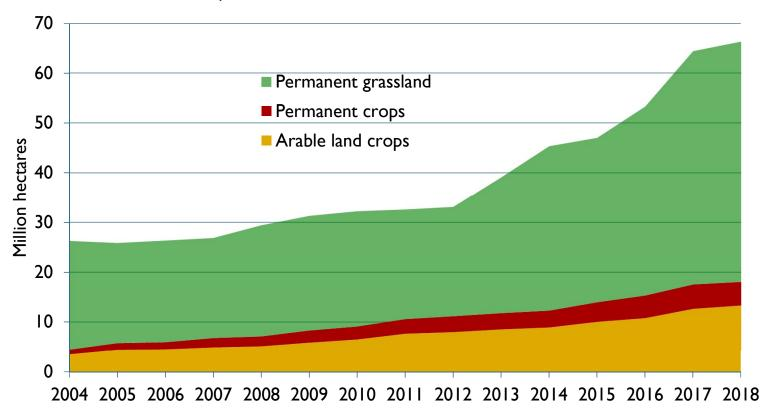
www.fibl.org

Source: FiBL survey 2020 www.organic-world.net - statistics.fibl.org

World: Development of land use types in organic agriculture 2004-2018

Development of the organic land by land use type 2004-2018

Source: FiBL-IFOAM-SOEL-Surveys 1999-2020

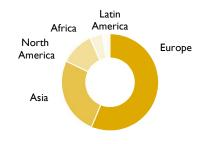


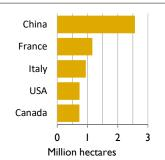
FiBL

ORGANIC LAND USE 2018



Arable land constitutes 18.6% of the world's organic agricultural land, and 1.1% of the world's arable crop land. It increased by 5.1% over 2017.

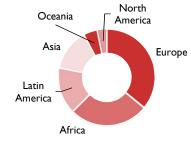


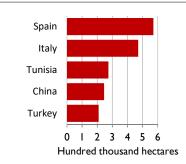


Organic arable land by region 2018
Organic arable land: The five
countries with the largest areas 2018



Permanent crops constitute 6.7% of the world's organic agricultural land, and 2.9% of the world's permanent cropland. It decreased by 2.9% over 2017.

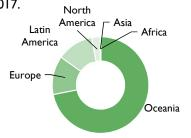


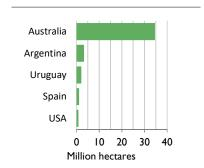


Organic permanent crops by region 2018 Organic permanent crops: The five countries with the largest areas 2018



Permanent grassland constitutes 67.4% of the world's organic agricultural land, and 1.5% of the world's permanent grassland. It increased by 3.0% over 2017.

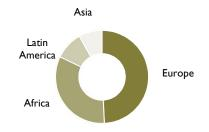


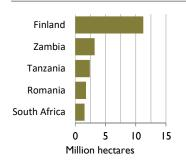


Organic permanent grassland by region 2018 Organic permanet grassland: The five countries with the largest areas 2018



Over 82% of the wild collection is in Europe (almost 18 million hectares) and Africa (over 14.3 million hectares)





Organic wild collection by region 2018
Organic wild collection: The five
countries with the largest areas 2018

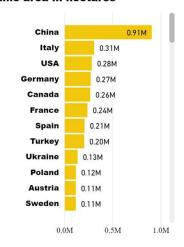


PowerBI interactive graphs at statistics.fibl.org

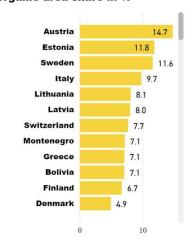




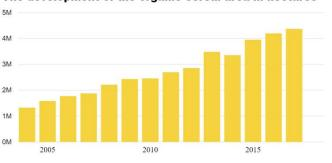
The countries wih the largest organic area in hectares



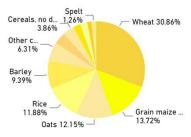
The countries with the highest organic area share in %



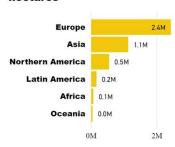
The development of the organic cereal area in hectares



Distribution of the organic area by cereal type



Organic area by continent in hectares

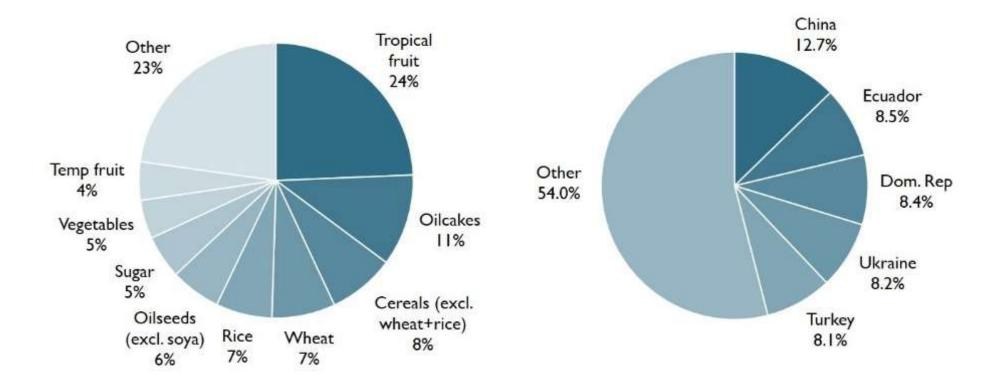


FiBL survey based on national data sources, data from certifiers, and Eurostat: https://statistics.fibl.org



Imports to the European Union by country and by crop group 2018; total: 3.3 million tons

Source: TRACES/European Commission





08 April 2020

Conclusions

The organic area and market continues to grow at a solid pace worldwide.

Currently production is growing faster than in the past, thus the potential is there to meet the demand of the market better and decrease dependency on imports.

Other sustainability labels are increasingly gaining ground. Most of them, however, focus only a few commodities. Multiple certification is gaining importance.

More and better data, better data access, access to visual data and linking data is needed for policy makers, market actors and researchers.

Organic farming statistics have a potential role to play when it comes to fraud detection – DG Agri's new import data are an important step forward!



The World of Organic Agriculture 2018



6.5 m ha Europe 2.0 m 8.0 m 36.0 m Latin America Oceania

Organic Producers 2018

The number of organic producers is increasing





Global organic food market in billion euros



Organic farmland in million hectares



From 2017

Countries with organic farming



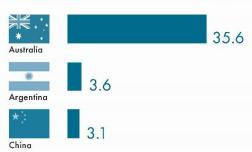
Top 3 countries (market in billion euros)

Organic Market 2018

The global market is growing and consumer demand is increasing



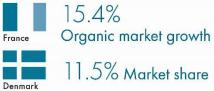








Number of producers:





312 € Highest per capita spending is in Denmark and Switzerland

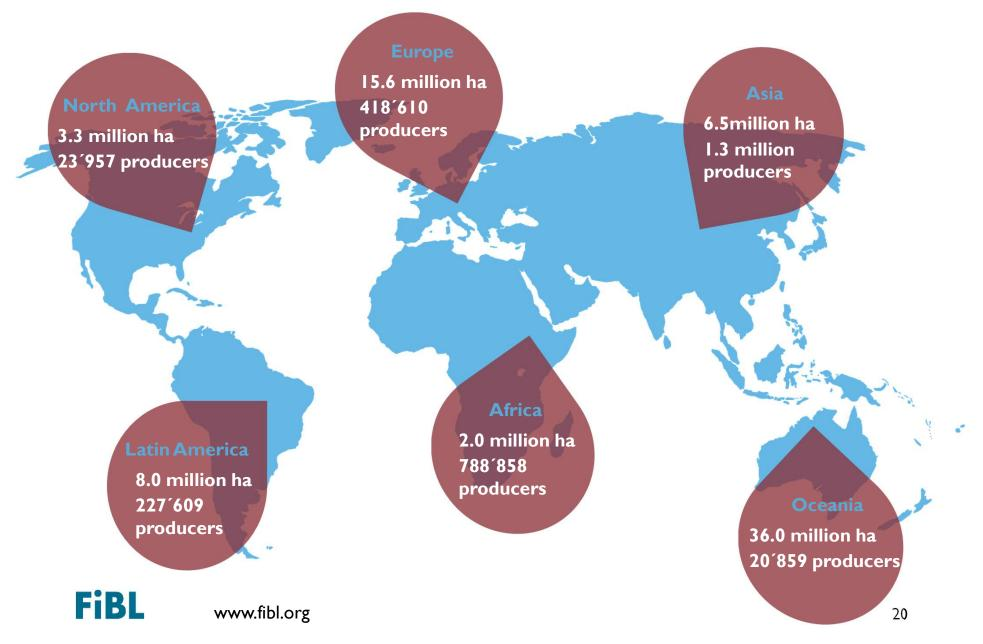


Resources

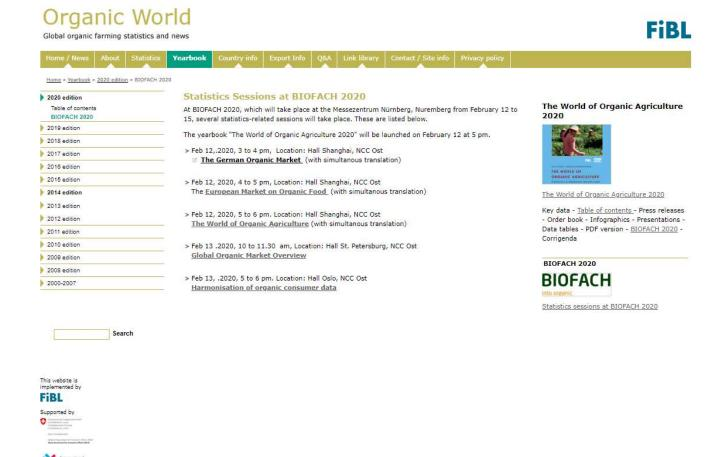
- «The World of Organic Agriculture» at <u>www.organic-world.net</u>
- Slides and infographics at <u>www.organic-world.net</u>
- Twitter.com/fiblstatistics
- Interactive maps at www.organic-world.net
- Interactive data tables at statistics.fibl.org
- Interactive map at www.ifoam-eu.org



Thank you very much for your attention!



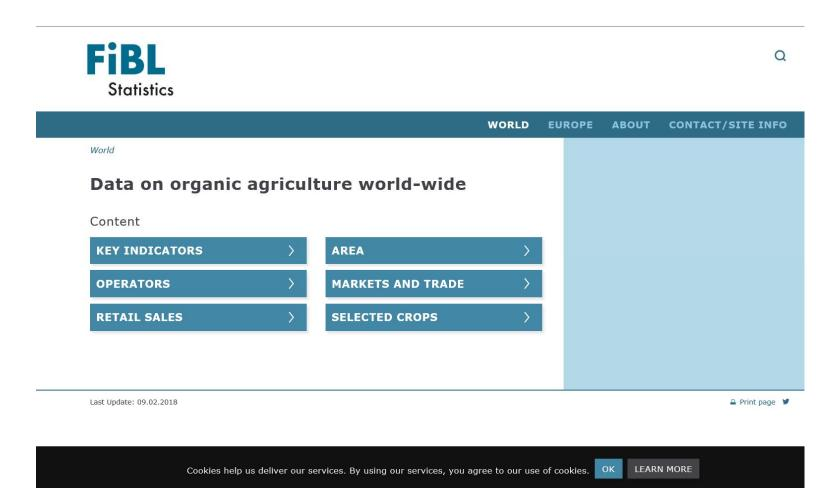
Presentations at www.organic-world.net





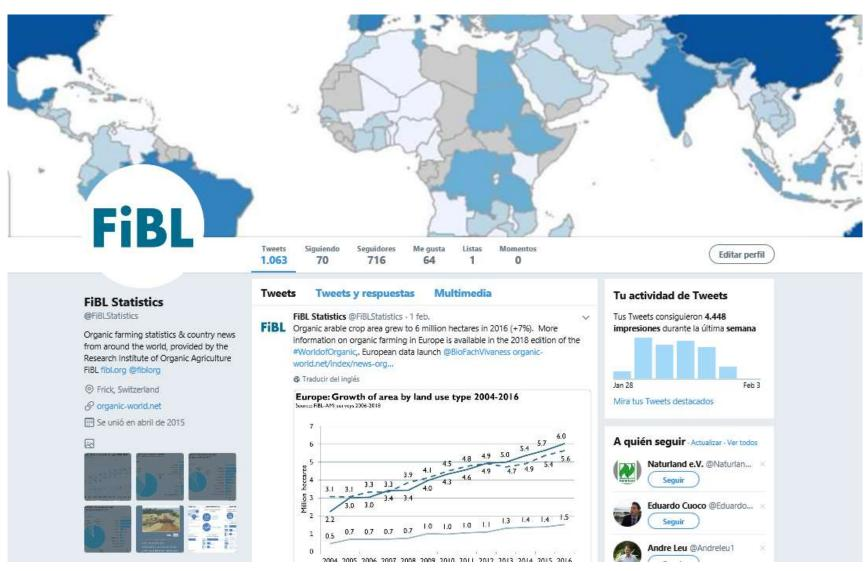
BIOFACH

Statistics.FiBL.org



FiBL


www.twitter.com/fiblstatistics





The World of Organic Agriculture 2020 www.organic-world.net

- Get your copy at the stand
- FiBL Hall 1/553 or
- IFOAM Organics
 International Hall 1/451
- www.organic-world.net





Organic Agriculture: Key Indicators and Top Countries

Indicator	World	Top countries
Countries with organic activities	2018: 186 countries	
Organic agricultural land	2018: 71.5 million hectares (1999: 11 million hectares)	Australia (35.7 million hectares) Argentina (3.6 million hectares) China (3.1 million hectares)
Organic share of total agricultural land	2018: 1.5 %	Liechtenstein (38.5 %) Samoa (34.5 %) Austria (24.7 %)
Wild collection and further non-agricultural areas	2018: 35.7 million hectares (1999: 4.1 million hectares)	Finland (11.3 million hectares) Zambia (3.2 million hectares) Tanzania (2.4 million hectares)
Producers	2018: 2.8 million producers (1999: 200'000 producers)	India (1'149'371) Uganda (210'352) Ethiopia (203'602)
Organic market ²	2018: 96.7 billion euros (2000: 15.1 billion euros)	US (40.6 billion euros) Germany (10.9 billion euros) France (9.1 billion euros)
Per capita consumption	2018: 12.8 euros	Switzerland (312 euros) Denmark (312 euros) Sweden (231 euros)
Number of countries with organic regulations	2018: 103 countries	
Number of affiliates of IFOAM – Organics International	2018: 779 affiliates from 110 countries	Germany - 79 affiliates India - 55 affiliates China - 45 affiliates United States - 48 affiliates

Source: FiBL survey 2020, based on national data sources and data from certifiers

