

Supported by:



based on a decision of the Parliament of the Federal Republic of Germany FOODSCAPES 24 September 2013, Seggau

### **Strengthening organic food** value chains in Germany

First results of the EU-project HalthyGrowth – From niche to volume with integrity and trust

- Funded by the German Ministry of Food, Agriculture and Consumer Protection with the Federal Program for Organic Agriculture and other forms of Sustainable Agriculture (BÖLN) -

Kristin Schulz, Susanne von Muenchhausen, Anna Maria Haering

University of Sustainable Development Eberswalde (FH) · Friedrich-Ebert-Straße 28 · D-16225 Eberswalde

www.hnee.de





- Background organic food market in Germany
- Weaknesses and challenges of the organic food market in Germany
- Conclusions
- Outlook

# Development of the organic food market in Germany



- Beginning in the 1920s (A, DE, CH)
- Since the 1950s, establishment of two directions: Biodynamic and organic-biological agriculture
- In the 1970s and 1980s, rising interest in "green" issues by an increasing proportion of the German population
- In the 1990s, conventional retailer started organic marketing (new organic retail brands)



# Today: Key figures of the organic market in Germany

- Due to significant growth rates: German food and organic market is the largest in Europe!
- Volume of organic sales 7 billion € (2012)
- Several organic associations (8) (mainly above EU-standard)
- 8% of farms and 6.3% of agricultural area under organic cultivation (2012)
- About 60% of national demand for organic products is satisfied by domestic production (but: falling share of domestic production!)





#### How much organic do German consumers buy\*?

- "We only/often buy organic food."
- "We sometimes buy organic."
- "We never buy organic."
- "We will never buy organic."

"I only/often buy organic"

- Consumers < 30 years
- Consumers > 50 years

\* BMELV Ökobarometer 2013



### 23 % (+ 9%) 19 % (- 7%)

22 %

52 %

26 %

19 %



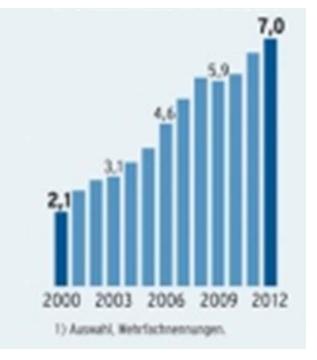


### German demand for organic food

#### Top-arguments

- Regional origin (87%)
- Animal welfare (85%)
- Less pesticides (83%)
- Less food scandals (59%)

#### Increasing turnover in bn €



Source: FAZ Finanzen online (15 June 2013)

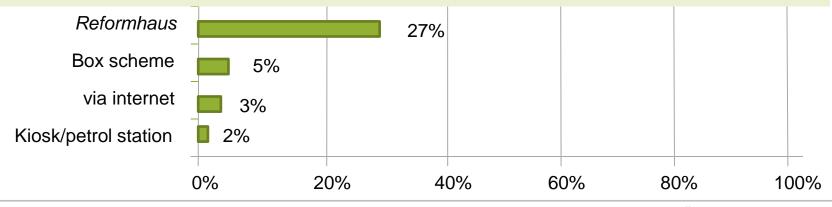


## Places of purchase for organic food in Germany





- 2012: 2.346 organic shops, thereof 1.644 health food shops "Naturkostladen"; shrinking market shares
- 400 organic supermarkets und 302 farm shops

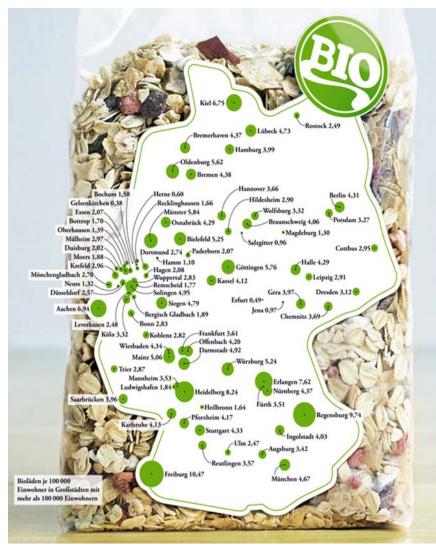


Source: BMELV Ökobarometer 2013

### **Organic shops**

- High density of organic shops in university cities in the south
- Density = proxy indicator for high proportion of organic consumption

Density of organic shops in German cities (> than 100.000 inhabitants) per 100.000 inhabitants



Source: Zeit online, 28 October 2009



#### **Turnovers and their percentages for organic food in Germany**

Turnover without dining out consumption

	Turnover 2011 (in bn €)	Percentage 2011 (in %)	Growth 2011 (in %)
Health food shops <sup>1)</sup>	2.07	31%	10%
Food retail market <sup>2)</sup>	3.53	54%	8%
Other matters <sup>3)</sup>	0.98	15%	11%
Altogether	6.59		9%

References: BÖLW 2013

Notation:

1) Including farm shops with additional purchase in wholesale and turnover of > 50.000 €

2) Including drugstores

3) Bakeries, butcheries, specialised fruit/vegetable shops, farmers markets, yard sale, box-schemes, mail order business, petrol stations, *Reformhaus* 

#### **Background - organic food market in Germany**

#### **Diversity of organic food chains**



- High variety of organic markets: numerous partnerships between farmers/producers, processors, retail/wholesale businesses and consumers
- Specific partnerships in the organic food chains

Food chain examples	Characteristics of the partnership
Producer cooperatives	<ul> <li>Common production, pooling and marketing of products - adequate assortment</li> <li>Additional marketing opportunities</li> <li>Price advantages for individual producer</li> </ul>
Consumer cooperatives	<ul> <li>Incorporation of consumers for common purchase</li> <li>Common administration of purchases</li> <li>different marketing forms like associate shops, distribution spots, box-scheme, private pick-up</li> </ul>
New trends	<ul> <li>CSA - contract between farmer and consumer ("good" production – financial/labor contribution</li> <li>family and community gardens – "growing own food"</li> </ul>

### Weaknesses of the German organic food market



- Establishment of "2-class-organic": "good" and "bad" organic
  - EU-label versus organic association' labels
  - Communication and distribution issues (e.g. direct marketing vs. discount stores)
- Declining demand of certain consumer groups (e.g. 50-59 years) due to scandals and critical statements in publicity

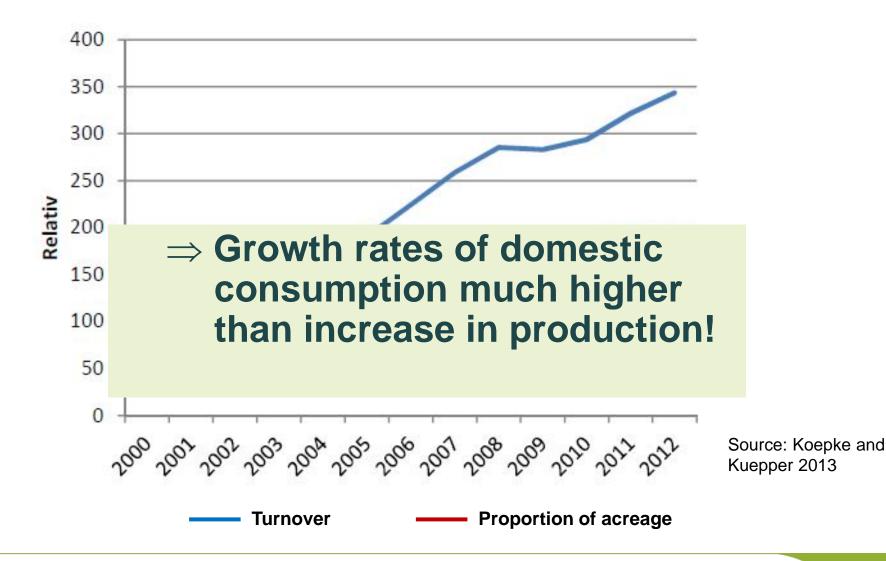




#### $\Rightarrow$ Trust became a major issue for organic!

### Growth of market volumes and share of cultivated organic land area in Germany





## Challenges of the German organic food market



- Adequate pricing acceptance of premium prices
- Integration of organic products in conventional logistic/ distribution system by simultaneously maintaining trust (transparency, short transport, regional origin etc.)
- Change of organic market from "acting by persuasion" to "mainstream profitability"

⇒ The issue is present in high level discussions such as BioFach 2013 titled "Shared values. Action for a future world."

#### Conclusions



- Long tradition of organic production and consumption
- Significant volumes highly diversified market
- Major issues for organic food production in Germany:
  - Organic food lost consumer trust
  - Unequal growth rates of consumption and production
  - Relatively low prices for imported organic products (international standards versus Demeter, Bioland etc.)
  - Relatively high costs for labor and land

#### Action is needed!



- Need to (re-)gain trust
- Need to link organic volume markets with values – mainly trust
- Strengthening of domestic organic food production



⇒ Approach: Development or establishment of alternative food chains such as *mid-scale value-based* organic food chains

expanding small-scale producers
 Development of locally adopted best practice and policy recommendations

EU-Project HEALTHYGROWTH (2013-2015)

- Lessons learned from case studies provide new perspectives for expanding small-scale producers
- Deduction of generalizable principles of successfully growing food value chains
- organic value
   Organizational forms constitute potentials for further development and growth of organic markets
- Mid-scale value chains have different marketing logics and therefore able to combine volume growth with high level of organic value

Outlook

Hypotheses

**Objectives** 





Federal Ministry of Food, Agriculture and Consumer Protection

based on a decision of the Parliament of the Federal Republic of Germany

Supported by:



### Questions? Recommendations?

#### **Further information / contact:**

HEALTHYGROWTH http://www.coreorganic2.org/healthygrowth

University of sustainable development Eberswalde Kristin Schulz Friedrich-Ebert-Strasse 28 16225 Eberswalde Tel: +49 3334 657-427 <u>kristin.schulz@hnee.de</u>



### Imports of organic food in Germany: share (%) and origin

Imported crop	2009/10 in %	Main export nations	
Potatoes	28	Austria, Israel, Egypt	
Carrots	48	Netherlands, Israel, Italy	
Onions	35	Netherlands, Argentina, Egypt	
Apples	~ 60	Italy, Austria, Argentina	
Eggs	30	Netherlands, Italy	
Pork	22	Netherlands, Austria, Denmark	
Milk and dairy products	16	Denmark, Austria	e H

Source: Koepke and Kuepper 2013